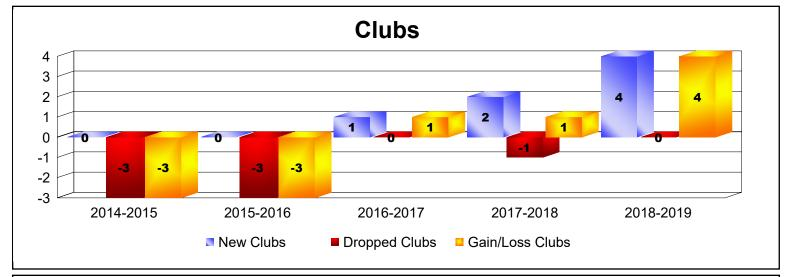
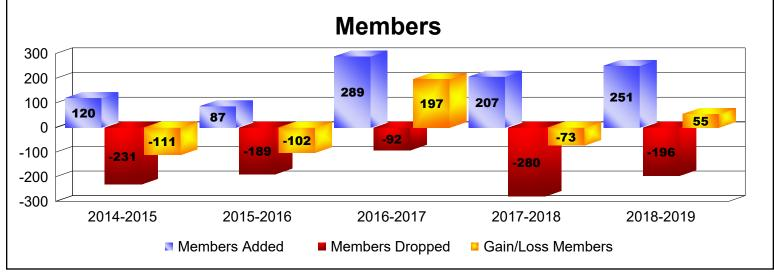
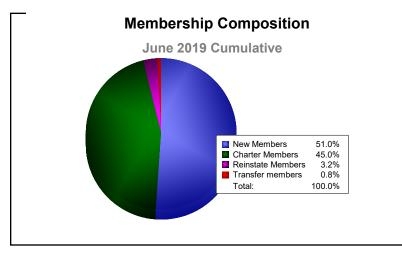
District D 2

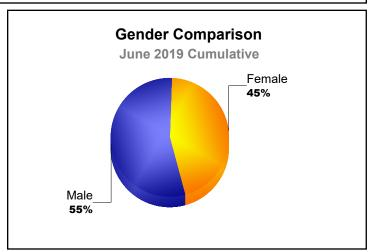
As of June 2019 Cumulative

Year	New Clubs	Dropped Clubs	Gain/ Loss Clubs	New Members	Charter Members	Reinstate Members	Transfer Members	Total Member Added	Total Members Dropped	Gain/ Loss Members
2014-2015	0	-3	-3	67	7	44	2	120	-231	-111
2015-2016	0	-3	-3	57	5	21	4	87	-189	-102
2016-2017	1	0	1	188	82	18	1	289	-92	197
2017-2018	2	-1	1	141	54	6	6	207	-280	-73
2018-2019	4	0	4	128	113	8	2	251	-196	55
Average	1	-1	0	116	52	19	3	191	-198	-7









MBR0065 Page 1 of 1 10/23/2019 1:29:24PM